

# Machine Automation Controller NJ Series NJ Robotics CPU Unit

NJ501-4 🗆 🗆




- •Parallel, Cartesian and serial robot control functionality
- •Increase machine control speed and precision
- •Reduce machine development time
- •Minimize machine footprint and maximize efficiency



# Robot control technology adds flexibility to manufacturing processes: reconfigurable

# Increase control speed and precision

- One machine control to ensure high precision synchronization between conveyor and robot
- High-speed control, from sensor inputs to robot control
- · Control of even manipulators synchronized with robot motion via EtherCAT



# Reduce development time

- One language used for programming, from sequence control to robot control
- One software Sysmac Studio to start devices including vision sensors and robots
- Standard IEC 61131-3 based instructions for motion and robot control
- Codes used during integrated simulation can be reused for the real machine
- Easy conveyor tracking by using parallel/Cartesian/SCARA robots

# machines and quick changeovers

# Minimize footprint and maximize efficiency

- One controller to control up to 8\* parallel, Cartesian, and serial robots in total
- One network EtherCAT to connect all machine network devices
- One controller system to improve maintenance efficiency
  - \* The number of controlled robots varies according to the number of axes used for the system.



# ation Solution

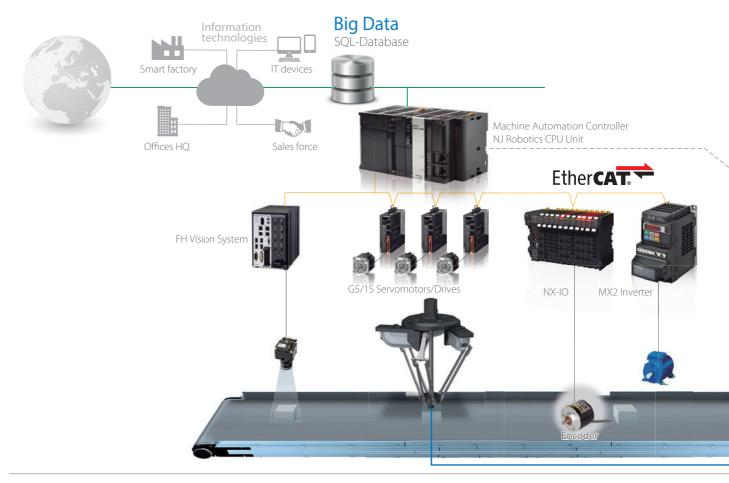


NJ Robotics CPU Unit NJ501-4

# The NJ Robotics controller integrates machine bringing new flexibility to build machines

# NJ Robotics controller at the heart of the system

- •One controller can connect up to 64 axes including robots
- •The control system integrates vision sensors, I/O, safety controllers, and robots within one EtherCAT network
- •The database connection model can upload system information to host



# Efficient preliminary verification with integrated simulation

You can perform integrated simulations linked to motion control for robots and inspection and measurement by vision systems.

The virtual environment allows to visualize the machine motion. The simulation of the synchronization between robots makes complex operation verification easy.



#### Vision system simulation

Inspection and measurement by vision systems can be simulated from the Sysmac Studio.




#### Data tracing

Inputs and outputs of vision systems can be traced as a time series.

# NEW Integrated simulation\*

Machine movement can be simulated based on measurement results of vision systems.



\* Only Delta3 and Delta3R robots can be used for integrated simulation.

# control and robot control,

# Scalable and easy programming of any type of robots

When building conveyor tracking applications, you can program Pick & Place control systems by using the same program structure in the same programming manner regardless of the robot type: parallel, Cartesian, or SCARA robot.



Delta robot 3 axis

**Gantry robot** 

**SCARA** robot

# Pick & Place control Robot instructions common to all robots

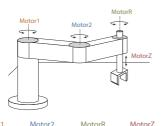
- Set Kinematics Transformation
- Group Monitor
- Inverse Kinematics
- Define Coordinate System



# Multi-axis setup and tuning



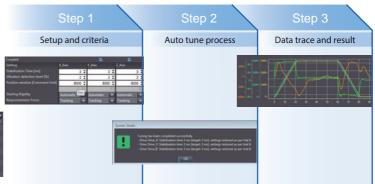
Adjusting, monitoring parameters of the robot's drives is done easily in a single view.



	W Unit		Scara M2	₩ Scara,R W	▼ Soma,Z ▼
				3 : General Input 3 (IN3)	
legative Drive Prohibition Input - Logic Selection		I   Negative logic (NC contact)		I : Negative log - (NC contact)	

## NEW Multi axis tuning wizard

Several 1S servo drives can be tuned simultaneously in a short amount of time



# Build a vision-guided robots in 5 steps

# Since the beginning, our main goal for this new development was very clear: Making Pick & Place machine programming easier.

Far from the old and rigid top-down programming manner our solution is based on Wizards that guide the user through the main steps using a graphical interface to operate with an unique software tool capable to manage Robotics and Vision seamlessly at the same time.



• Using the Sysmac Studio wizard you can define the layout of the Pick & Place machine, selecting how many robots and conveyors you have and choose between the most typical layout templates.







# 3D Simulation

- Sysmac Studio generates the 3D simulation environment according to the parameters defined in the previous steps.
- The integrated graphical environment enables visualizing the Pick & Place machine and the Vision simulation at the same time.
- Moreover, the images captured in the Step 1 are automatically converted into the corresponding virtual products that run over the picking conveyor.

# Reuse of codes

• The 3D simulation is very reliable since it is based on the real system cores so you can reuse the whole programming to control the real machine by significantly shortening the commissioning time. ✓ Virtualize your Pick & Place machine into the integrated 3D Simulator and make it Real in 5 simple steps, guided by intuitive wizards.

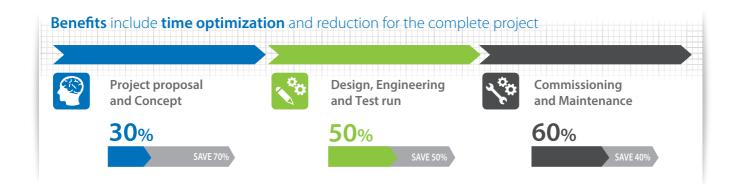


# Image capturing

- The first step is to take the pictures of the products to handle. Yes just as easy as it sounds!
- •The wide portfolio of our FH cameras allows to optimize your choice.

# Easy tuning on site P&P and FH Vision

- The finalization of your project is guided by a Vision system wizard that calibrates the Virtual machine against the Real machine.
- It take just few minutes to place a matrix calibration sheet into the machine and follow the wizard that will align the robots and the vision systems to minimize any kind of measurement error.



# **Ordering Information**

#### **International Standards**

- The standards are abbreviated as follows: U: UL, U1: UL(Class I Division 2 Products for Hazardous Locations), C: CSA, UC: cULus, UC1: cULus (Class I Division 2 Products for Hazardous Locations), CU: cUL, N: NK, L: Lloyd, CE: EU Directives, RCM: Regulatory Compliance Mark and KC: KC Registration.
- Contact your OMRON representative for further details and applicable conditions for these standards.

#### Use for robot systems

Contact your OMRON representive for further details and conditions for robot systems.

## **NJ-series CPU Units**

	Specifications				Number of	Database	Current consumption (A)			
Product Name	I/O capacity / maximum number of configuration Units (Expansion Racks)	Program capacity	Memory capacity for variables	Number of motion axes	Number of controlled robots	Connection function	5 VDC	24 VDC	Model	Standards
N.I. carios CDII Unita	2,560 points / 40 Units (3 Expansion Racks)	20 MB	2 MB: Retained during power interruption 4 MB: Not retained during power interruption	64	8 max. *	No	1.90	-	NJ501-4500	UC1, N, L, CE, RCM, KC
				32					NJ501-4400	
				16					NJ501-4300	
				16	1				NJ501-4310	
				16	8 max. *	Yes			NJ501-4320	

<sup>\*</sup>The number of controlled robots varies according to the number of axes used for the system.

## **Automation Software Sysmac Studio**

Please purchase a DVD and required number of licenses the first time you purchase the Sysmac Studio. DVDs and licenses are available individually. Each model of licenses does not include any DVD.

The license number for a robot is required to use this CPU Unit. Please contact your OMRON sales representative for details.

					Standards
Product name	Specifications	Number of licenses	Media	Model	
	The Sysmac Studio is the software that provides an integrated environment for setting, programming, debugging and maintenance of machine automation controllers including the NJ/NX-series CPU Units, NY-series Industrial PC, EtherCat Slave, and the HMI.	_ (Media only)	DVD	SYSMAC-SE200D	-
Sysmac Studio Standard Edition Ver.1.□□	Sysmac Studio runs on the following OS. Windows 7(32-bit/64-bit version)/Windows 8(32-bit/64-bit version)/ Windows 8.1(32-bit/64-bit version)/Windows 10(32-bit/64-bit version)  The Sysmac Studio Standard Edition DVD includes Support Software to set up EtherNet/IP Units, DeviceNet slaves, Serial Communications Units, and Support Software for creating screens on HMIs (CX-Designer).  Refer to your OMRON website for details.	1 license *1	-	SYSMAC-SE201L	-
Sysmac Studio Robot Additional Option *2	Sysmac Studio Robot Additional Option is a license to enable the Vision & Robot integrated simulation.	1 license	_	SYSMAC-RA401L	-

Note: The license number for a robot is required to use this CPU Unit with the Sysmac Studio version 1.13 or lower. Please contact your OMRON sales representative for details.

The Sysmac Studio version 1.14 or higher does not require the license number for a robot.

**\*1.** Multi licenses are available for the Sysmac Studio (3, 10, 30, or 50 licenses).

\*2. Sysmac Studio Standard Edition is required to use this option.

## Accessories

The following accessories come with the CPU Unit.

Item	Specification
Battery	CJ1W-BAT01
End Cover	CJ1W-TER01 (necessary to be connected to the right end of the CPU Rack.)
End Plate	PFP-M (2 pcs)

For details, refer to the data sheet of the Machine Automation Controller NJ/NX-Series.

# **Terms and Conditions Agreement**

# Read and understand this catalog.

Please read and understand this catalog before purchasing the products. Please consult your OMRON representative if you have any questions or comments.

## Warranties.

- (a) Exclusive Warranty. Omron's exclusive warranty is that the Products will be free from defects in materials and workmanship for a period of twelve months from the date of sale by Omron (or such other period expressed in writing by Omron). Omron disclaims all other warranties, express or implied.
- (b) Limitations. OMRON MAKES NO WARRANTY OR REPRESENTATION, EXPRESS OR IMPLIED, ABOUT NON-INFRINGEMENT, MERCHANTABILITY OR FITNESS FOR A PARTICULAR PURPOSE OF THE PRODUCTS. BUYER ACKNOWLEDGES THAT IT ALONE HAS DETERMINED THAT THE PRODUCTS WILL SUITABLY MEET THE REQUIREMENTS OF THEIR INTENDED USE.

Omron further disclaims all warranties and responsibility of any type for claims or expenses based on infringement by the Products or otherwise of any intellectual property right. (c) Buyer Remedy. Omron's sole obligation hereunder shall be, at Omron's election, to (i) replace (in the form originally shipped with Buyer responsible for labor charges for removal or replacement thereof) the non-complying Product, (ii) repair the non-complying Product, or (iii) repay or credit Buyer an amount equal to the purchase price of the non-complying Product; provided that in no event shall Omron be responsible for warranty, repair, indemnity or any other claims or expenses regarding the Products unless Omron's analysis confirms that the Products were properly handled, stored, installed and maintained and not subject to contamination, abuse, misuse or inappropriate modification. Return of any Products by Buyer must be approved in writing by Omron before shipment. Omron Companies shall not be liable for the suitability or unsuitability or the results from the use of Products in combination with any electrical or electronic components, circuits, system assemblies or any other materials or substances or environments. Any advice, recommendations or information given orally or in writing, are not to be construed as an amendment or addition to the above warranty.

See http://www.omron.com/global/ or contact your Omron representative for published information.

# Limitation on Liability; Etc.

OMRON COMPANIES SHALL NOT BE LIABLE FOR SPECIAL, INDIRECT, INCIDENTAL, OR CONSEQUENTIAL DAMAGES, LOSS OF PROFITS OR PRODUCTION OR COMMERCIAL LOSS IN ANY WAY CONNECTED WITH THE PRODUCTS, WHETHER SUCH CLAIM IS BASED IN CONTRACT, WARRANTY, NEGLIGENCE OR STRICT LIABILITY.

Further, in no event shall liability of Omron Companies exceed the individual price of the Product on which liability is asserted.

# Suitability of Use.

Omron Companies shall not be responsible for conformity with any standards, codes or regulations which apply to the combination of the Product in the Buyer's application or use of the Product. At Buyer's request, Omron will provide applicable third party certification documents identifying ratings and limitations of use which apply to the Product. This information by itself is not sufficient for a complete determination of the suitability of the Product in combination with the end product, machine, system, or other application or use. Buyer shall be solely responsible for determining appropriateness of the particular Product with respect to Buyer's application, product or system. Buyer shall take application responsibility in all cases.

NEVER USE THE PRODUCT FOR AN APPLICATION INVOLVING SERIOUS RISK TO LIFE OR PROPERTY OR IN LARGE QUANTITIES WITHOUT ENSURING THAT THE SYSTEM AS A WHOLE HAS BEEN DESIGNED TO ADDRESS THE RISKS, AND THAT THE OMRON PRODUCT(S) IS PROPERLY RATED AND INSTALLED FOR THE INTENDED USE WITHIN THE OVERALL EQUIPMENT OR SYSTEM.

### **Programmable Products.**

Omron Companies shall not be responsible for the user's programming of a programmable Product, or any consequence thereof.

### Performance Data.

Data presented in Omron Company websites, catalogs and other materials is provided as a guide for the user in determining suitability and does not constitute a warranty. It may represent the result of Omron's test conditions, and the user must correlate it to actual application requirements. Actual performance is subject to the Omron's Warranty and Limitations of Liability.

# Change in Specifications.

Product specifications and accessories may be changed at any time based on improvements and other reasons. It is our practice to change part numbers when published ratings or features are changed, or when significant construction changes are made. However, some specifications of the Product may be changed without any notice. When in doubt, special part numbers may be assigned to fix or establish key specifications for your application. Please consult with your Omron's representative at any time to confirm actual specifications of purchased Product.

### **Errors and Omissions.**

Information presented by Omron Companies has been checked and is believed to be accurate; however, no responsibility is assumed for clerical, typographical or proofreading errors or omissions.

Sysmac is a trademark or registered trademark of OMRON Corporation in Japan and other countries for OMRON factory automation products. Windows is registered trademarks of Microsoft Corporation in the USA and other countries.

EtherCAT® is a registered trademark of Beckhoff Automation GmbH for their patented technology.

EtherNet/IP™, DeviceNet™ are trademarks of the ODVA.

Other company names and product names in this document are the trademarks or registered trademarks of their respective companies.

#### **OMRON Corporation Industrial Automation Company**

Kyoto, JAPAN

Contact: www.ia.omron.com

#### Regional Headquarters OMRON EUROPE B.V.

Wegalaan 67-69, 2132 JD Hoofddorp The Netherlands Tel: (31)2356-81-300/Fax: (31)2356-81-388

#### OMRON ASIA PACIFIC PTE. LTD.

No. 438A Alexandra Road # 05-05/08 (Lobby 2), Alexandra Technopark, Singapore 119967 Tel: (65) 6835-3011/Fax: (65) 6835-2711

# **OMRON ELECTRONICS LLC**

2895 Greenspoint Parkway, Suite 200 Hoffman Estates, IL 60169 U.S.A. Tel: (1) 847-843-7900/Fax: (1) 847-843-7787

#### OMRON (CHINA) CO., LTD.

Room 2211, Bank of China Tower, 200 Yin Cheng Zhong Road, PuDong New Area, Shanghai, 200120, China Tel: (86) 21-5037-2222/Fax: (86) 21-5037-2200

## **Authorized Distributor:**

© OMRON Corporation 2012-2017 All Rights Reserved. In the interest of product improvement, specifications are subject to change without notice.

Printed in Japan 0617(0912) CSM\_7\_4\_1217 Cat. No. P085-E1-15